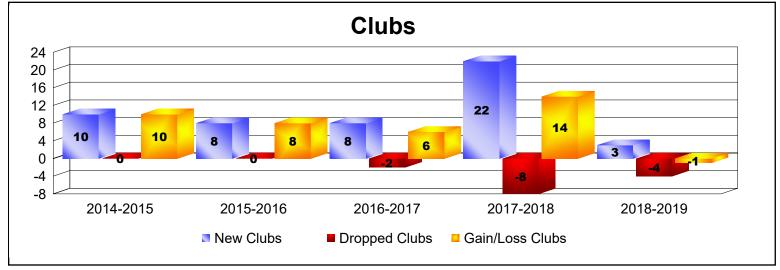
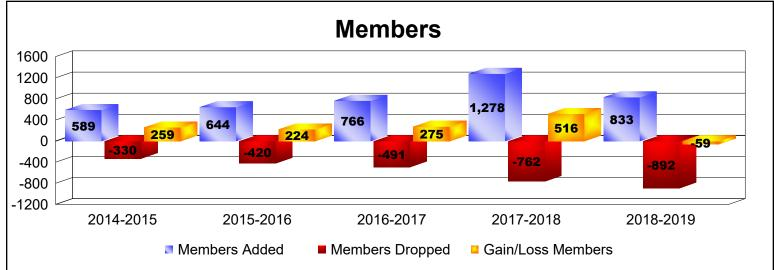
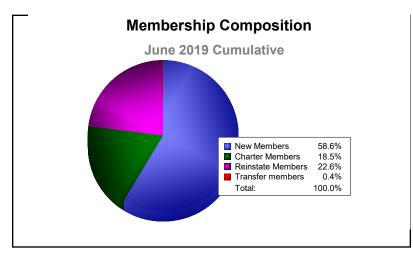
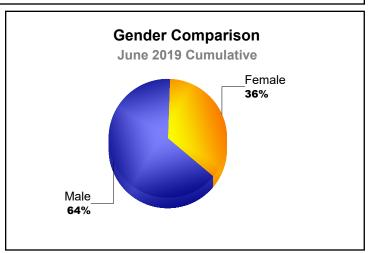
District 3234H1 As of June 2019 Cumulative

Year	New Clubs	Dropped Clubs	Gain/ Loss Clubs	New Members	Charter Members	Reinstate Members	Transfer Members	Total Member Added	Total Members Dropped	Gain/ Loss Members
2014-2015	10	0	10	346	220	13	10	589	-330	259
2015-2016	8	0	8	399	193	15	37	644	-420	224
2016-2017	8	-2	6	494	235	29	8	766	-491	275
2017-2018	22	-8	14	692	507	67	12	1278	-762	516
2018-2019	3	-4	-1	488	154	188	3	833	-892	-59
Average	10	-3	7	484	262	62	14	822	-579	243









MBR0065 Page 1 of 1 10/23/2019 1:29:21PM